

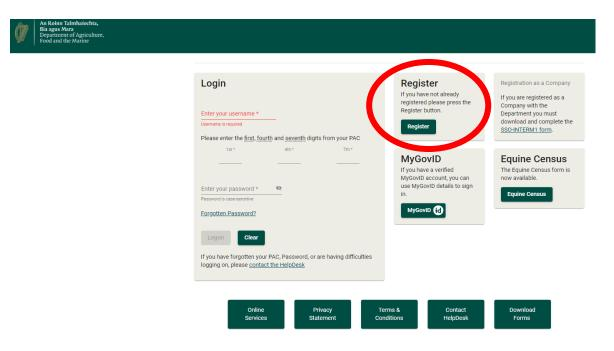
Guide to Fodder Support Scheme 2023 -Amendments

If you wish to reduce your declared cuts on your Fodder Support Scheme 2023 application please log on to Agfood.ie https://agfood.agriculture.gov.ie/sso-auth-ui-applicant/#/login and select the Exceptional Aid Measures option.
Using your Username, Password and PAC, (Personal Access Code), you will be able to login to the Agfood Online system at www.agfood.ie.
When you are on www.agfood.ie, the first page you will see is the Login page as shown in the image below. If you are not registered click

To log in, please follow the steps below:

register and follow the steps.

- 1. Enter your Username which you created when you registered
- 2. Enter the 3 requested digits from the 7 digits of your PAC (Personal Access Code) which you received in the post after you registered
- 3. Enter your password which you created when you registered
- 4. Click on the logon button at the bottom of the screen



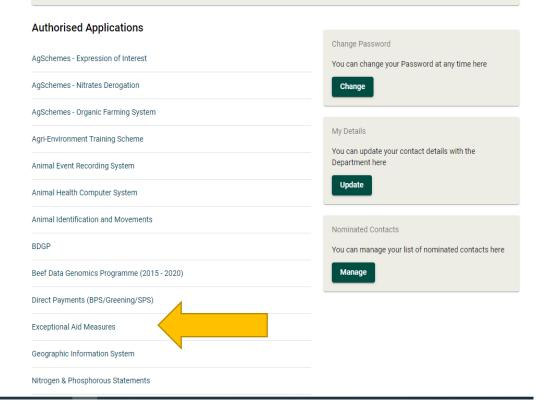
Please note you will only see authorised applications relevant to you.




Messages

1. Payments under Basic Payment Scheme & Greening are now available online.

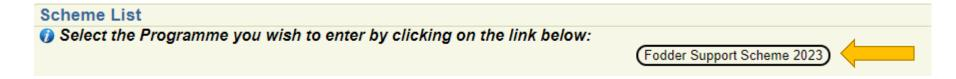
Please click on the Direct Payments link on the left hand side of this page to access these payment details.



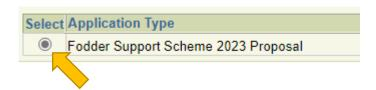
2. You will enter the landing page of the Exceptional Aid System. You will need to click on the words "select scheme to enter".



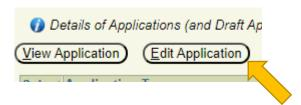
3. You will see a list of different measures including the Fodder Support Scheme 2023. Select this to proceed with amending downwards the area you entered in the 2023 Fodder Support Scheme if necessary.



- 4. If you wish to reduce your declared areas, please follow the steps outlined below:
 - Where a farmer intends to cut the same area (or greater) in 2023 as in 2022 then <u>no action is required</u>. If you wish to review what was previously submitted you can click on "View Application", however no edits can be made from this screen and any unticked declarations can be ignored.
 - Only where an amendment is required, please follow the steps outlined below:
 - a) Select Application by pressing on the bullet point beside the words "Fodder Support Scheme 2023 Proposal".



b) Then click "Edit Application"



c) Please note that if you do not make any changes and choose to press any of the following buttons while in the edit screen without carrying out Step 6 below, your application will be at draft status.

Home | Return to Application List | Application Summary | Exit

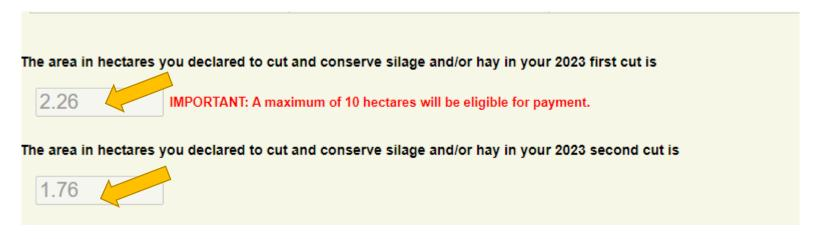
5. a) You will be presented with the Total Claimed Area in Hectares on your 2023 BISS application, the Non-Payable Hectares 2023 BISS (these are non-payable FSS crops) and Payable Hectares 2023 BISS (these are payable FSS crops) according to your 2023 BISS application.

Fodder Support Application		
Total Claimed Area Hectares 2023 BISS	Non-Payable Hectares 2023 BISS	Payable Hectares 2023 BISS
0.0	0.0	0.0

b) You will be presented with the areas you declared on your 2022 Fodder Support Scheme 1st cut and 2nd cut initial claimed area (Hectares). Example below

Initial Area Claimed (1st Cut) 2022	Initial Area Claimed (2nd Cut) 2022	Total Initial Area Claimed 2022	
2.26	1.76	4.02	

c) If you will be cutting less area for silage and/or hay in 2023 compared to 2022, you can reduce your declared cuts on your Fodder Support Scheme 2023 application by entering the new declared area you wish to declare into the 1st cut and 2nd cut boxes for 2023. Please note the total of the 1st and 2nd cut boxes cannot exceed the Total Initial Area Claimed for the 2022 Fodder Support Scheme.



6. You are required to agree to <u>all declarations</u> before submitting the application by clicking the tick boxes below.





Please ensure you tick all the declaration buttons above and <u>submit</u> your application. If you do not click all declarations and <u>press 'Submit Application'</u>, your application will remain at **draft status** and therefore will not be a vaild application. Please see example of a **draft application** below.



Please note if you see the above screen, you must edit your draft application and complete step 6 above in order to successfully **submit** your amendment/application.

Also note if you edit your application and <u>exit without</u> <u>ticking the declarations and pressing submit as above (step 6)</u>, your application will also remain at draft status.

Ineligible Applicants

If you follow the steps above and are presented with the screen below, this means you were not a valid Fodder Support Scheme applicant in 2022 and you are ineligible to apply for the 2023 Fodder Support Scheme as a result.

Existing Applications							
Select Application Type	Scheme Year	Application Date	Current Application Date	Status Description	Status Date		
No items were found							