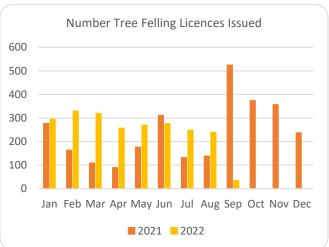
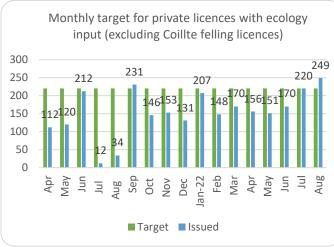
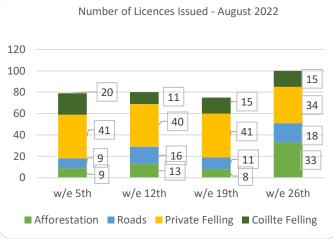
Forestry Licensing Dashboard – Week 1, September 2022

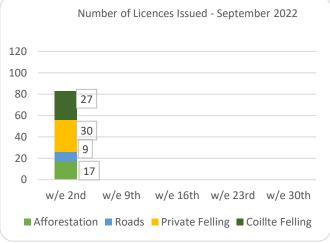












Forestry Licensing Dashboard – Week 1, September 2022

Hectares/Kilometres for Licences Issued

	Afforestation			Roads			Felling				
	Hectares		Kilometres		Hectares			Volume m ³			
	2020	2021	2022	2020	2021	2022	2020	2021	2022	2021	2022
January	270	353	482	5	20	29	1,170	3,338	3,507	831,530	928,753
February	531	463	269	10	30	14	1,400	1,939	3,858	531,010	853,328
March	298	506	440	15	26	43	1,462	1,059	4,654	298,959	785,837
April	566	627	183	16	18	25	1,437	1,311	4,071	303,190	661,988
May	309	458	329	13	30	19	1,332	2,237	4,108	564,007	645,599
June	166	293	317	9	28	39	694	4,108	4,219	933,153	848,877
July	155	64	452	12	5	27	1,003	1,382	4,221	319,961	950,873
August	214	125	527	10	19	17	1,904	1,302	3,959	343,035	730,507
September	280	269	59	10	13	2	1,183	6,516	498	1,585,000	95,172
October	570	300		7	18		2,387	3,772		1,003,661	
November	485	393		10	32		2,335	3,608		1,017,094	
December	499	395		13	26		1,935	2,283		722,367	
Totals	4,342	4,246	3,057	130	264	216	18,241	32,855	33,101	8,452,966	6,501,352

Hectares/Kilometres Planted/Roads Constructed

		Hectares	;	Kilometres		
	2020	2021	2022	2020	2021	2022
January	136	181	69	17	5	9
February	273	216	267	6	4	9
March	262	165	290	5	5	5
April	212	113	135	8	3	5
May*	350	259	255	9	6	5
June*	284	309	269	6	7	4
July	165	287	206	11	4	9
August	137	161	209	8	9	2
September	226	64	11	5	7	2
October	67	59		10	5	
November	162	86		6	7	
December	161	116		6	9	·
Totals*	2,435	2,016	1,710	98	70	50

*2022 estimated

Valid Licence Appeals Received YTD				
Afforestation	29			
Forest Roads	9			
Tree Felling	8			

As notified to DAFM by the FAC

Felling Licences - current week				
Туре	Hectares	No.		
Thinning	448.34	15		
Clear fell	366.45	42		

Other Scheme Approvals YTD				
Recon & Under planting (RUS)	123			
NW Conservation	11			

	Applications Received YTD	Licences Issued YTD
Afforestation	274	447
Felling	1,794	2,268
Roads	372	537
Total	2,440	3,252

