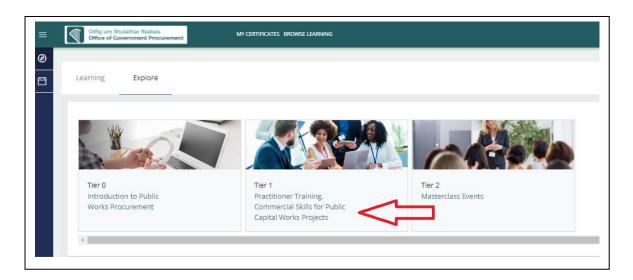
User Instructions

Applying for a place on Tier 1 training - Commercial Skills for Public Capital Works Projects

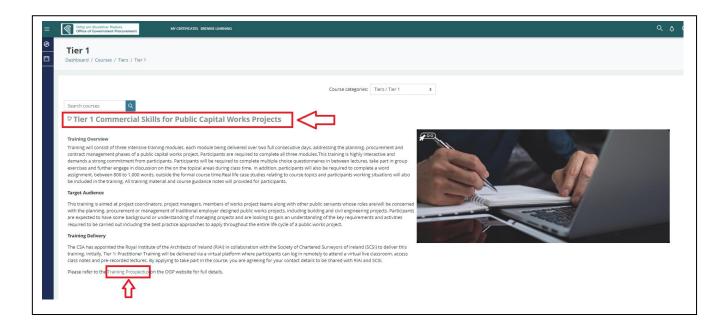
- Applications for places on the Tier 1 course are submitted through the CSA Learning
 Management System (LMS). Users must first have an account on the LMS. To register for an
 account, go to https://csa.gov.ie/login/index.php, click on "Request new account" and
 complete the registration form. CSA administrators will approve your request within 1
 working day. You must register with your public service email address to be granted access
 to the system.
- 2. When access to the LMS has been confirmed, user logs onto the LMS and clicks on the Explore Tab



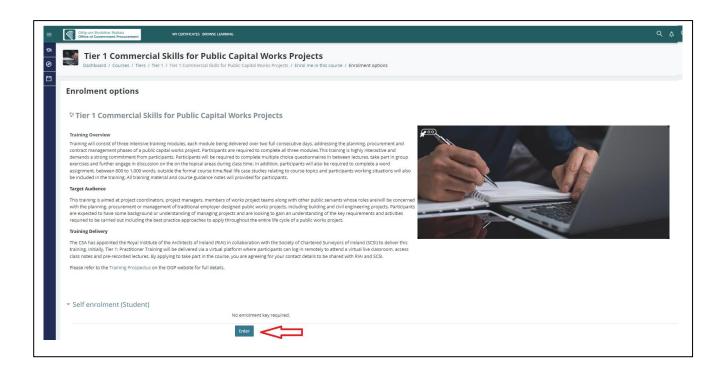
3. Click on the Tier 1 category



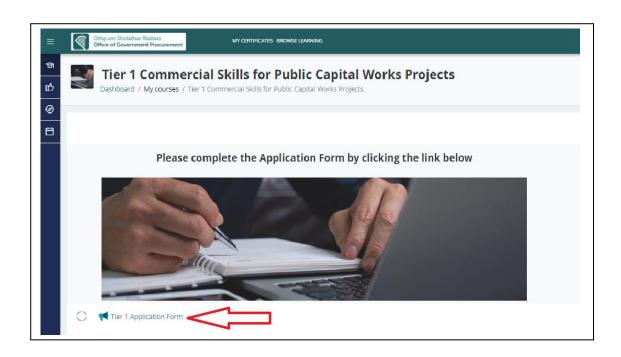
4. You will see a description of the course, containing a link to the Training Prospectus which will provide full details. Please ensure to read the prospectus before proceeding to apply for a place on the course. When you are satisfied that this training is suitable for you, proceed to click on the Course Title



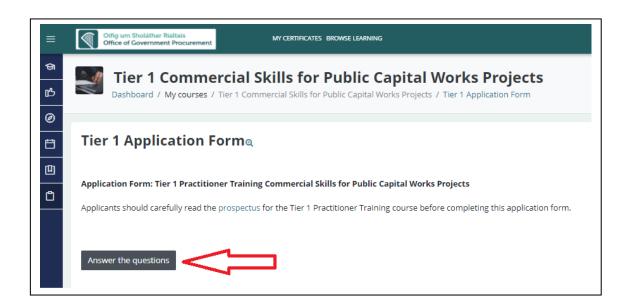
5. To apply for a place on the course click **Enter** and at the bottom of the screen, you will be taken to the Application Form.



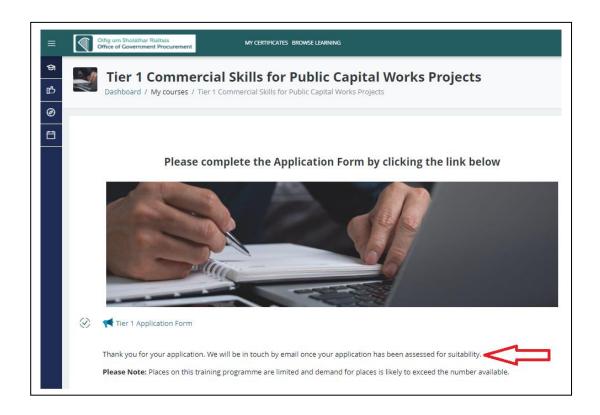
6. Click on Tier 1 Application Form and enter your application details



7. Proceed to answer the questions and click **Submit your answers** at the end of the form



8. You will see a message onscreen informing you that you will be contacted when your application has been assessed for suitability.



End of Application Process